AORN Journal

on the HealthAdvance Journals App

1. What is the *AORN Journal* app?

The "*AORN Journal* app" is actually the **HealthAdvance Journals App**. As an **AORN member and subscriber**, you will have access to all *AORN Journal* content available: abstracts, tables of contents, and full text articles. Please note the app currently contains *AORN Journal* content from August 2011 forward.

2. How do I find the app?

You can find it by searching for **HealthAdvance** or **Elsevier** in either the App store (for the iPhone or iPad) or Google Play (formerly the Android Market) or by using the direct links below.

iTunes For Mac + PC — Now a universal app for iPhone and iPad
http://itunes.apple.com/us/app/healthadvance-journals/id511876708?mt=8

Google play — https://play.google.com/store/apps/details?id=com.service2media.healthadvance&feature=sea
_result

Health Advance

NOTE:
After you download the app, the name below the icon shown at left will be
"My Journals."

You will be asked to log in. Please see the instructions below to ensure you have valid login credentials for the phone app. **You will need to use the username and password obtained on the *AORN Journal* website.**

3. I'm a member of AORN. How do I get a username and password that I can use on the app?

You will need to complete a one-time, two-step process on the *AORN Journal* site to first register and then claim your online access.

- **Go to** www.aornjournal.org and click on **Register and Activate Your Subscription** in the banner at the top right of the screen.

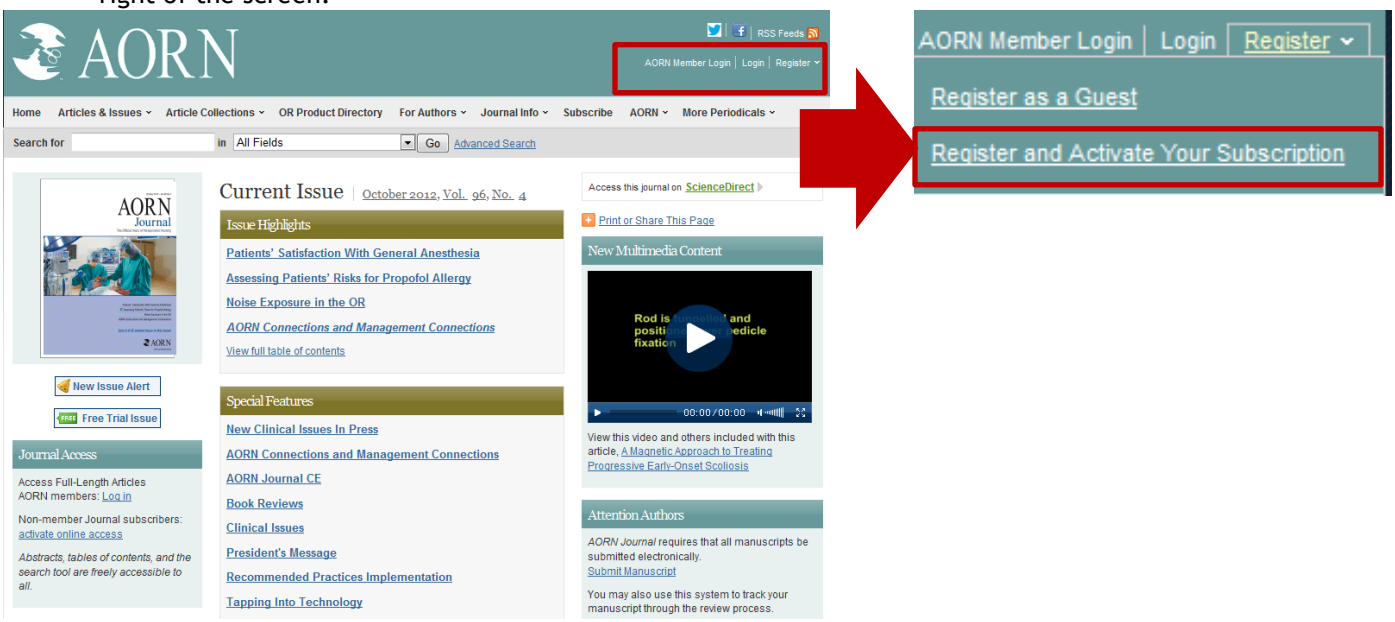

- **Register**

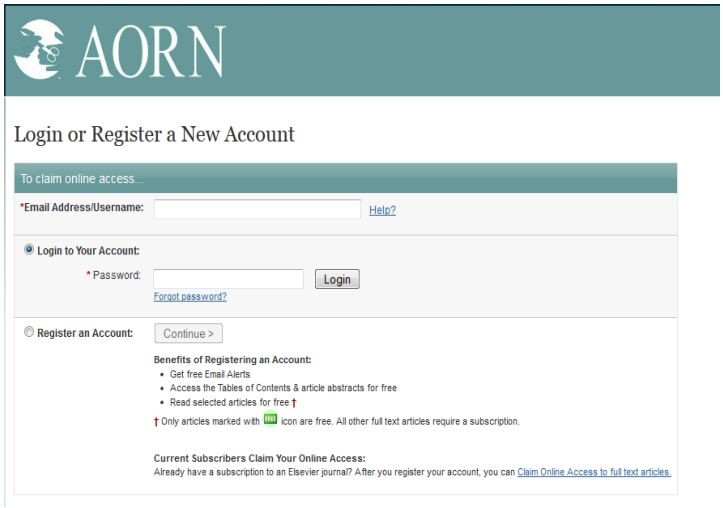

Enter your email (username). Toggle to the **Register an Account** and click **Continue.** At the **Register a New Account** page, provide a password and all the requested profile information. Select that you have read the Terms of Use and click **Register. You are now registered.**

- **If you have previously registered,** you can sign in and click **Login to Your Account.**
- **If you're not sure you've registered**, contact Customer Service:
  Tel: 800-654-2452 (toll free)
  or
  E-mail: JournalsCustomerService-usa@elsevier.com

- **Claim Your Access**

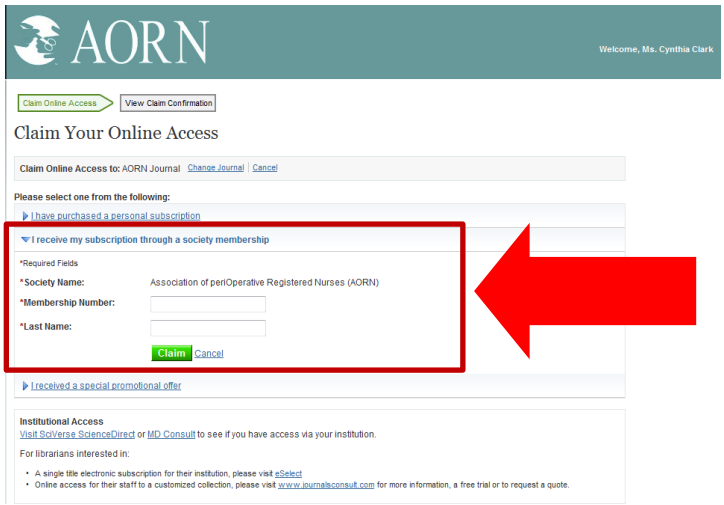

On the **Claim Your Online Access** page, click **I receive my subscription through society membership.**
Enter your AORN member number and last name. Then click **Claim.**

- **Online Access Claimed**
  On this page, you can click the AORN link or **Finish;** both will direct you back to the *AORN Journal* homepage, which will now show you as logged in.

NOTES

- This username and password are now your **login credentials** to allow you to access the *AORN Journal* on the HealthAdvance Journals app. **See next page for details.**
- The seamless access from the AORN site to the *AORN Journal* site remains **unchanged.** You may continue to log in at www.aorn.org and click through to access the full text articles on aornjournal.org.

Smartphone Login Notes:

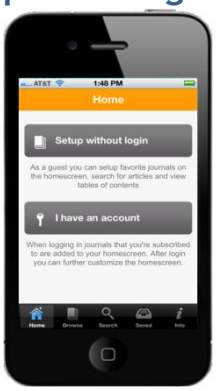

- After you have downloaded the app to your Smartphone, open it and you will come to the **Home** page. Select **I have an account**.
- Enter your username (e-mail address) and password (obtained by registering and claiming on the *AORN Journal* website).
- Tap the **Automatically login** check box so it remembers you for the next time, then touch **Log in.**
- You're ready to enjoy full access to *AORN Journal* on your phone.

iPad Login Notes:

- After you have downloaded the app to your iPad, open it and you will see a split screen: **Home** and **Login**.
- On the **Login** side, enter your username (e-mail address) and password (obtained by registering and claiming on the *AORN Journal* website).
- Tap the **Automatically login** feature (to **ON**) so it remembers you for the next time, then touch **Log in.**
- You can then add *AORN Journal* to your home screen. Follow the prompts at top left by tapping on **Add Journals.**

Still have questions or need help?

Contact Customer Support:

JournalsOnlineSupport-usa@elsevier.com or call 800-654-2452 (US and Canada)eurosupport@Elsevier.com or call +44 (0) 1865-843177 (Europe)